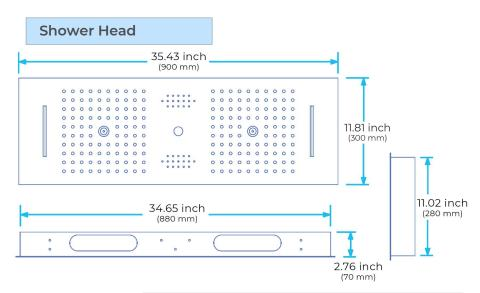


# PHONE CONTROLLED CHROME THERMOSTATIC LED RECESSED CEILING MOUNT MUSICAL RAINFALL WATERFALL MIST SHOWER SYSTEM WITH HAND SHOWER SPECIFICATIONS





Shower Panel /Hose Material: 304 Stainless Steel

Shower Head Size: 900\*300 mm

Showerheads Install: Embedded Ceiling Mounted

Concealed Mixer Install: Wall-Mounted

LED Shower Head Functions: Rainfall, Waterfall, Mist,

Water Column

Water Pressure: 0.3 MPA

Water Flow: 16L/min~28L/min

Shower Accessories Material: Brass

LED Light: Need to Connect Power

LED Light Color: 64 Color Shower Hose Length: 1.5M AC: 100-265V 50/60Hz Music: Need Bluetooth








All dimensions and specifications are nominal and may vary. Use actual products for accuracy in critical situations.



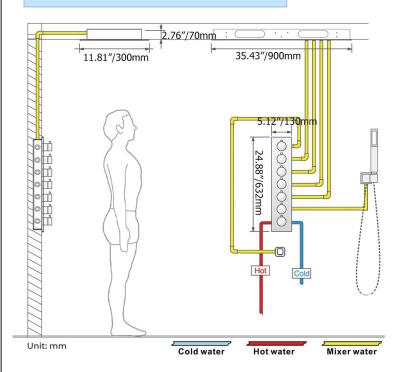
# FontanaShowers®-

## **Shower Mixer**

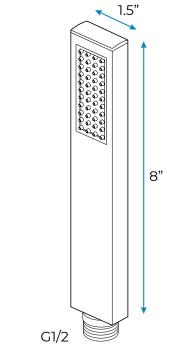


Product shown is only for installation display purpose

#### **Shower Mixer Connections**



#### **Hand Shower**



Flow Rate: 2.0 GPM / 7.6 LPM

## Spout

