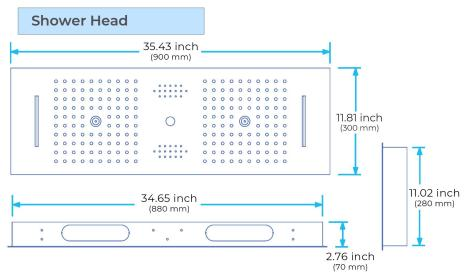


PHONE CONTROLLED THERMOSTATIC RECESSED CEILING MOUNT MATTE BLACK MUSICAL LED RAINFALL SHOWER SYSTEM WITH JETTED BODY SPRAYS AND HAND SHOWER SPECIFICATIONS





Shower Panel /Hose Material: 304 Stainless Steel

Shower Head Size: 900*300 mm

Showerheads Install: Embedded Ceiling Mounted

Concealed Mixer Install: Wall-Mounted

LED Shower Head Functions: Rainfall, Waterfall, Mist,

Water Column

Water Pressure: 0.3 MPA

Water Flow: 16L/min~28L/min

Shower Accessories Material: Brass

LED Light: Need to Connect Power

LED Light Color: 64 Color Shower Hose Length: 1.5M

AC: 100-265V 50/60Hz

Music: Need Bluetooth



Product shown is only for installation display purpose






All dimensions and specifications are nominal and may vary. Use actual products for accuracy in critical situations.



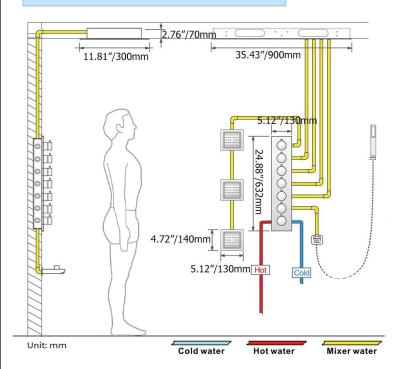
Fontana Showers®

Shower Mixer

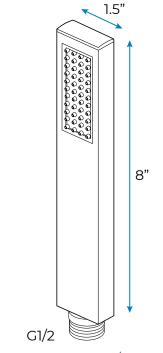


Product shown is only for installation display purpose

Shower Mixer Connections

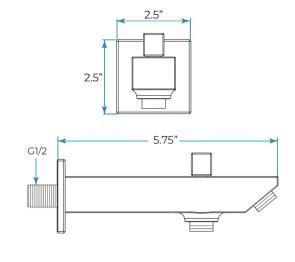


Hand Shower

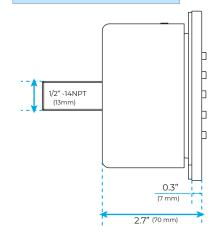


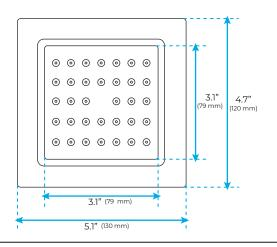
Flow Rate: 2.0 GPM / 7.6 LPM

Spout



Body Jet





FEATURES

Material: Brass
Base Plate Height: 5-1/8"
Base Plate Width: 5-1/8"
Jet Surface Area: 3-1/8"
Surface Depth: 1/4"
Adjustment Angle: 5°
Male NPT Connection: 1/2"
Maximum Flow Rate: 2.5 GPM

(9.5L/min) max @ 80 psi

