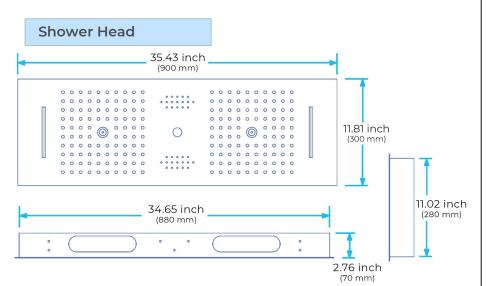
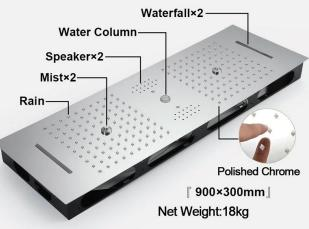
TOUCH PANEL CONTROLLED THERMOSTATIC LED RECESSED CEILING MOUNT MUSICAL WATERFALL RAINFALL SHOWER SYSTEM WITH HAND SHOWER SPECIFICATIONS





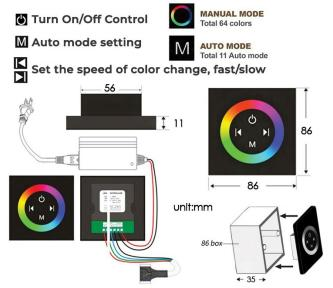
Shower Panel /Hose Material: 304 Stainless Steel Shower Head Size: 900*300 mm Showerheads Install: Embedded Ceiling Mounted Concealed Mixer Install: Wall-Mounted LED Shower Head Functions: Rainfall, Waterfall, Mist, Water Column Water Pressure: 0.3 MPA Water Flow: 16L/min~28L/min Shower Accessories Material: Brass LED Light: Need to Connect Power LED Light Color: 64 Color Shower Hose Length: 1.5M AC: 100-265V 50/60Hz Music: Need Bluetooth





Water Pressure: 0.3-0.5MPA

Touch Panel Control



Product shown is only for installation display purpose



All dimensions and specifications are nominal and may vary. Use actual products for accuracy in critical situations.



FontanaShowers®

