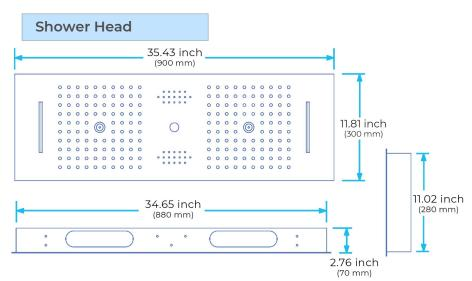


THERMOSTATIC CHROME TOUCH PANEL CONTROLLED RECESSED CEILING MOUNT LED MUSICAL RAINFALL SHOWER SYSTEM WITH ROUND HAND SHOWER AND JETTED BODY SPRAYS SPECIFICATIONS





Shower Panel /Hose Material: 304 Stainless Steel

Shower Head Size: 900*300 mm

Showerheads Install: Embedded Ceiling Mounted

Concealed Mixer Install: Wall-Mounted

LED Shower Head Functions: Rainfall, Waterfall, Mist,

Water Column

Water Pressure: 0.3 MPA

Water Flow: 16L/min~28L/min

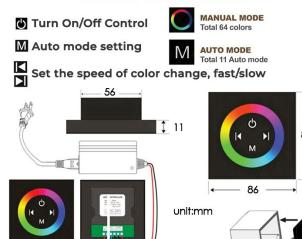
Shower Accessories Material: Brass

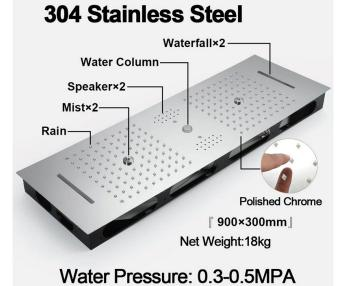
LED Light: Need to Connect Power

LED Light Color: 64 Color Shower Hose Length: 1.5M AC: 100-265V 50/60Hz

Music: Need Bluetooth

Touch Panel Control








All dimensions and specifications are nominal and may vary. Use actual products for accuracy in critical situations.

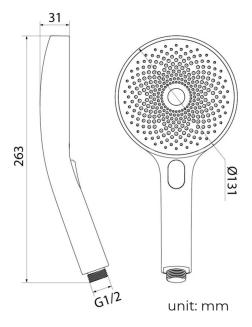


FontanaShowers®

Shower Mixer



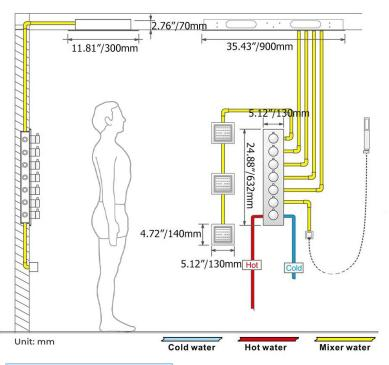
Product shown is only for installation display purpose



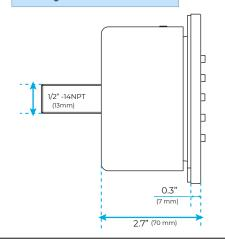
Hand Shower

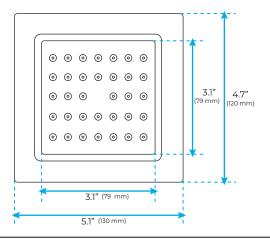
Flow Rate: 2.0 GPM / 7.6 LPM

Shower Mixer Connections



Body Jet





FEATURES

Material: Brass Base Plate Height: 5-1/8" Base Plate Width: 5-1/8" Jet Surface Area: 3-1/8"

Surface Depth: 1/4" Adjustment Angle: 5° Male NPT Connection: 1/2" Maximum Flow Rate: 2.5 GPM

(9.5L/min) max @ 80 psi