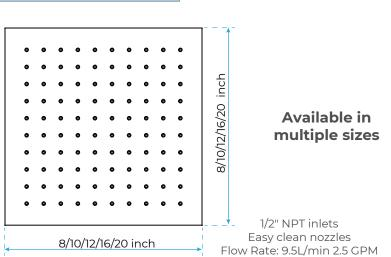
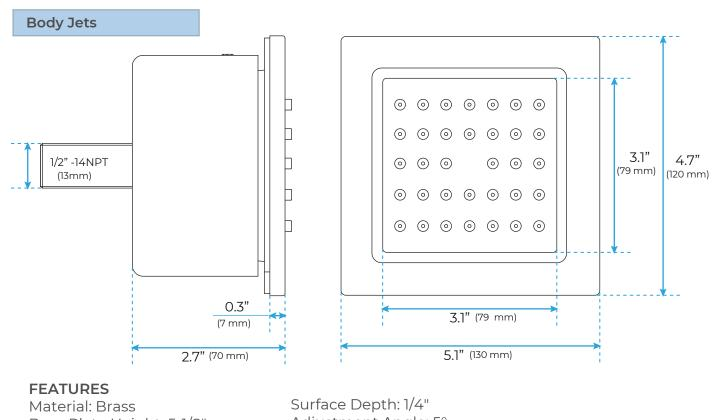
Fontana Showers LED-SHOWER-FB-0527BR

BRAVAT LED SHOWER SYSTEM SPECIFICATIONS



Shower Head





Base Plate Height: 5-1/8" Base Plate Width: 5-1/8" Jet Surface Area: 3-1/8"

Adjustment Angle: 5° Male NPT Connection: 1/2" Maximum Flow Rate: 2.5 GPM (9.5L/min) max @ 80 psi

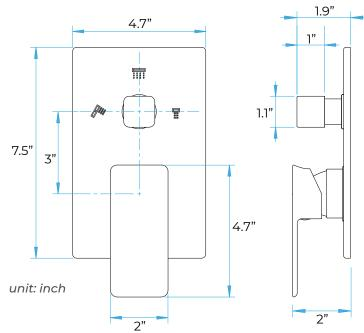
All dimensions and specifications are nominal and may vary. Use actual products for accuracy in critical situations.

(Fontana(Showers



Shower Mixer

This technical product information is exclusively for the installer or trained specialists. Application: Operation with unpressurized storage heaters is not possible. Use for indoor public places and common residence.



<u>Specifications</u> Flow pressure: min. 0.5 bar recommended 1 – 5 bar

Operating pressure: max. 10 bar

Test pressure: 16 bar

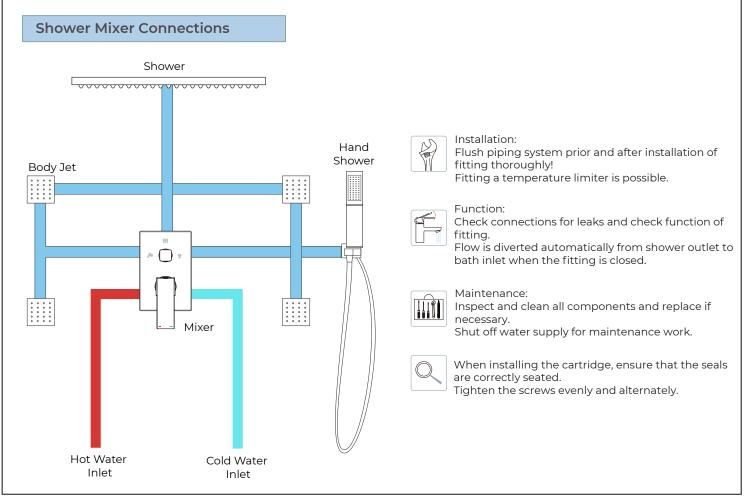
Flow rate at 3 bar flow pressure for bath: ≥ 19.8 L/min for shower: ≥ 12 L/min

Hot water inlet temperature: max. 80°C

Recommended (energy saving): 60°C

Environment temperature: 5°C~45°C

If static pressure exceeds 5 bar, a pressure-reducing valve must be fitted. Avoid major pressure differences between hot and cold water supply.



FontanaShowers